

MRPS Annual Review 2017

Mohamed Hussain Maniku CEO, Maldives Pension Administration Office

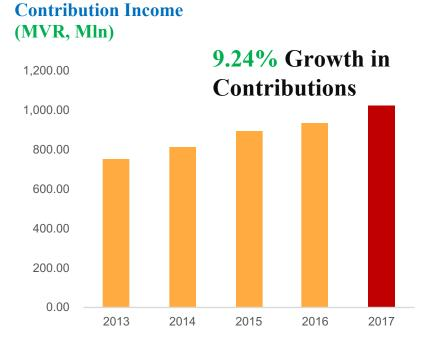


Macro Indicators 6.9% GPD growth Estimate **2.3%** Average Inflation **8%** Increase in Tax Revenue (Nov) **16%** Reduction in Public Spending **5%** Increase in Banking Sector Assets **5%** Increase in Deposits **9.9%** Average Private Sector Lending Rate **2.24%** Average Saving Deposit Rates **2.75** Average Term Deposit Rates **13%** Increase MASIX Index **T-Bill Rates Remain Unchanged**

Major Financial Market Events, 2017

- Ooreedoo IPO: raising MVR 421,346,10.00
- MTCC Rights Issue: MVR 310 Mln (5 Mln Shares @ MVR 62 ea)
- HDFC Sukuk: MVR 150 Mln





Payouts (MVR, Mln) 15.34% Growth in Pension Payouts 60.00 Pension Payouts 50.00 10.00 20.00 10.00 0.00 10.00

2015

2016

2017

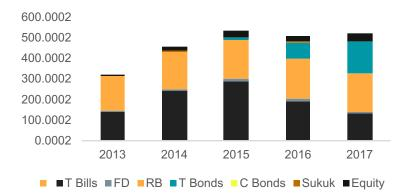
		2013	2014	2015	2016	2017	Total (5 yrs)
Contributions		749,062,730.00	809,554,917.00	891,829,972.00	936,129,838.00	1,022,640,320.00	3,660,155,047.00
	Growth Rate		8.08%	10.16%	4.97%	9.24%	
Payouts		25,436,695.00	35,842,684.00	48,839,643.00	47,325,006.00	54,585,242.00	186,592,575.00
	Growth Rate		40.91%	36.26%	-3.10%	15.34%	

2013

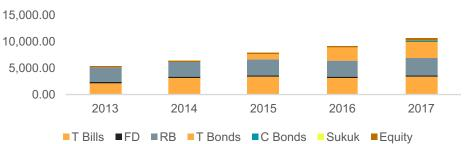
2014



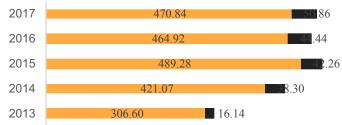
Income from Investments (MVR, Mln)



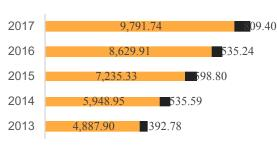
Investments (MVR, Mln)



Income, Sector Allocations (MVR, Mln)



Investments, Sector Allocations (MVR, Mln)



Diversification Remain as a key challenge

16% Growth in

Fund Assets

Central Government

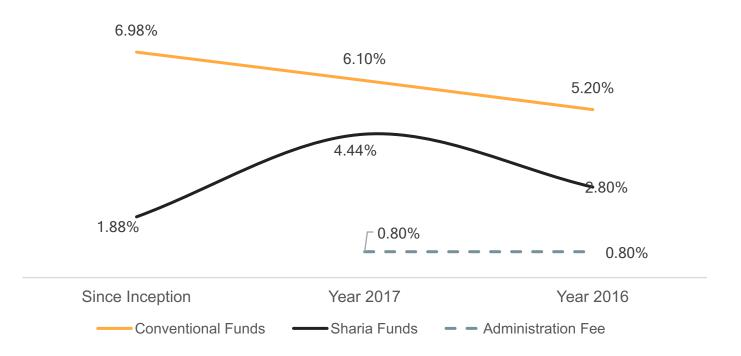
Private Investments



Central Government

Private Investments

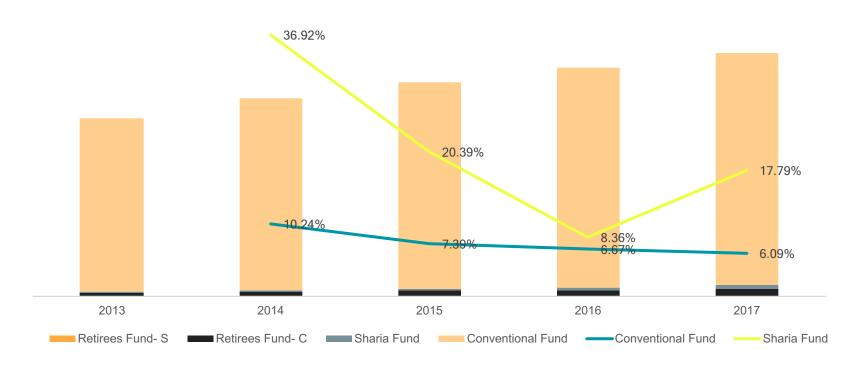
Returns and Fees (%)





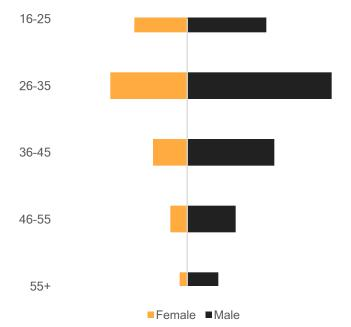
131K + Member in Conventional Fund, 6.09% Growth Close to 2k in Sharia Fund, 18% Growth

Member Allocation to Funds & Growth Rates





Gender Distribution Based on Age Bands, 2017



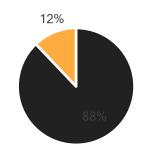
Gender Distribution of MRPS, 2017

33%

Male Female

67%

Gender Distribution, Retirees, 2017



67% of Members are Males

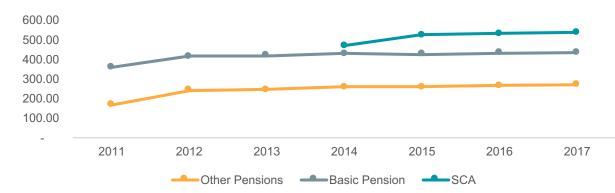
88% of Retired Members are Males



Males Dominate in All Age Bands

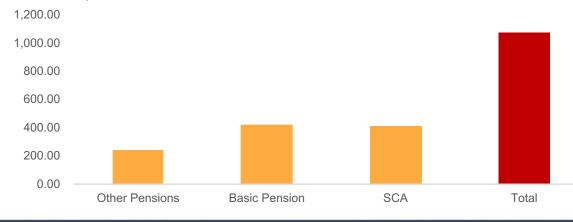


Male Female



Government Funded Pensions and Benefits (MVR, Mln)

State Funded Pensions, Annual Average (MVR, Mln)



State Funded Pensions for Over 16,800k Pensioners were disbursed

State Funded Pension Continues to Increase YoY

Average Annual State Funded Pensions is Over One Billion



- Old Age Day at Addu City: Over 600 attendees
- Agreements Signed Between BML, HDFC, MIB for Housing Collateralization Scheme
- MVR 4.49 Mln Disbursed during the year
- Hosting MPAO Infrastructure on Cloud
- 235 Inspections
- 43 Non-compliance Related Court Cases
- Revisions To SOIP
 - Inclusion of Investment Funds
 - Removal of sector allocation restrictions for Bonds
 - Opening investment from conventional funds in sharia instruments
- Review of Sharia Income Recognition and Valuation Policy

Year 2018

- World Bank RAMP Program
- New Strategic Plan
- Launching of Annuity
- Expanding Collateralization Program

